

00

60

E.

E

#### HOGANSVILLE AMPHITHEATER DRAFT CONCEPTUAL DESIGN REVIEW DECEMBER 2021

50

D

3

6



PLANNERS ARCHITECTS LANDSCAPE ARCHITECTS

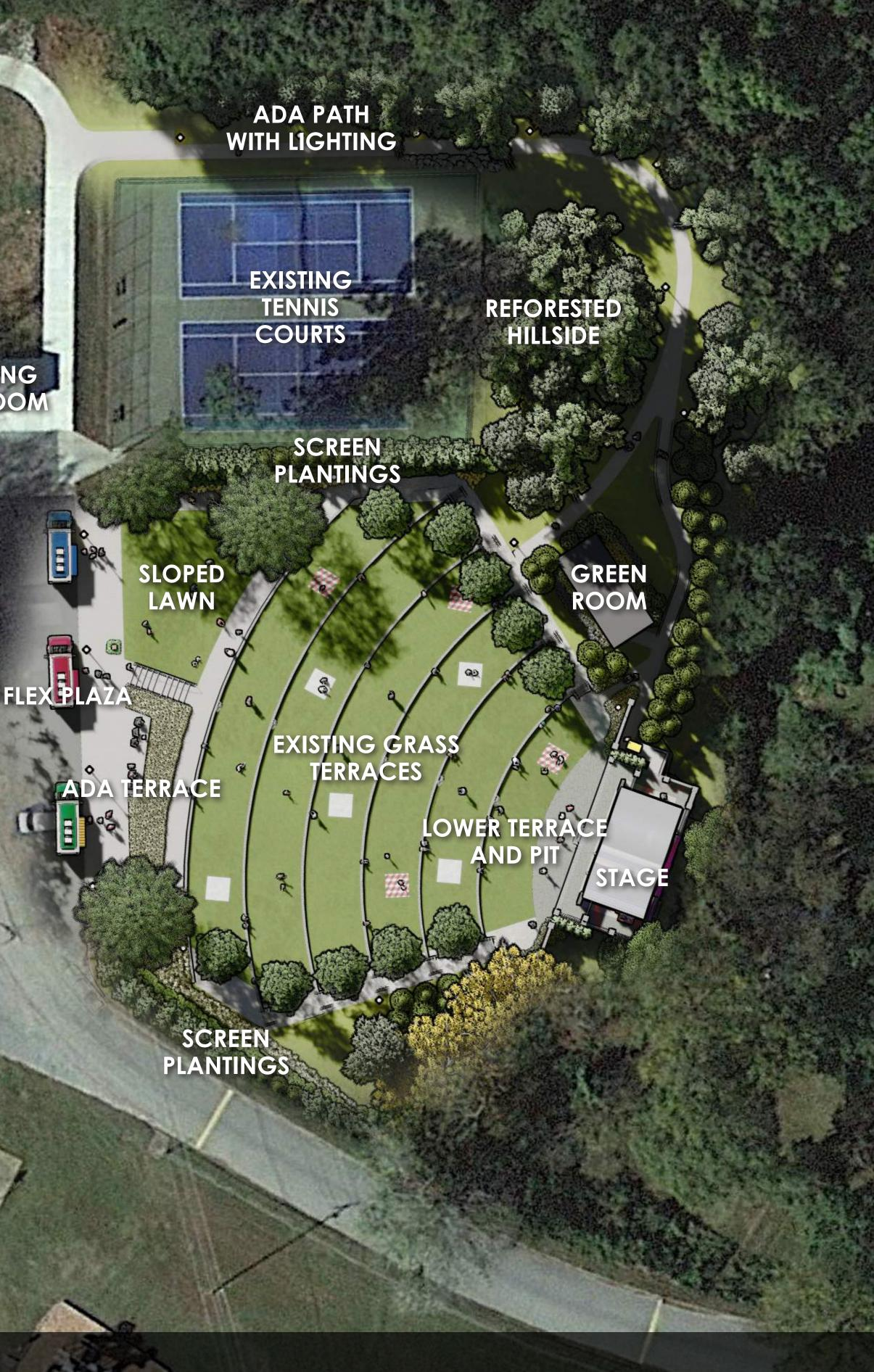


EXISTING RESTROOM

HOGANSVILLE ELEMENTARY SCHOOL

-

**HOGANSVILLE AMPHITHEATER** 





### AMPHITHEATER ELEMENTS AND ACCESS

HOGANSVILLE

SLOPED

o • 🕒

LEX PL

FLEX PLAZA

NEW CENTRAL STEPS

LAWN

**NEW STEPS** 

ADA TERRACE

**NEW STEPS** 

SCREEN PLANTINGS

ELEMENTARY SCHOOL

#### **HOGANSVILLE AMPHITHEATER**

#### SCREEN PLANTINGS

LARGE SHADE TREES

REFORESTED HILLSIDE

NEW HANDRAILS AT ALL EXISITNG STEPS

00

EXISTING GRASS TERRACES

C O

LOWER TERRACE AND PJT

TREES AND LIGHTS AT EDGES

St CE

NEW HANDRAILS AT ALL EXISITNG STEPS, TYP.

BUFFER PLANTINGS

03

ADA ACCESS STEPS

ADA PATH

STAGE

GREEN

ROOM



TSW | HOGANSVILLE AMPHITHEATER | CONCEPTUAL DESIGN REVIEW | DECEMBER 2021 | P.3

## OVERVEN

SCREEN PLANTINGS







FLEX PLAZA

ADA TERRACE

**HOGANSVILLE AMPHITHEATER** 

REFORESTED HILLSIDE

5

A. A.

BUFFER PLANTINGS

GREEN ROOM

EXISTING GRASS TERRACES

1



LOWER TERRACE AND PIT

4

22,

1/2

#### TREES AND LIGHTS AT EDGES

GRANITE FINES ACCESS PATH AT SIDES, TYP.

TSW | HOGANSVILLE AMPHITHEATER | CONCEPTUAL DESIGN REVIEW | DECEMBER 2021 | P.4

#### FLEX PLAZA



#### ADA TERRACE

#### **HOGANSVILLE AMPHITHEATER**

E

3 May



11



### SLOPED LAWN





ELEXPLANA



#### ADA PATH



# WESTERNIERRACES

AND HE MANNIE

**HOGANSVILLE AMPHITHEATER** 

HAND TRANSFERRE



#### EASTERN TERRACE



#### LOWER TERRACE & PIT



# LOWER TERRACE & PIT





#### OVERVIEW

**HOGANSVILLE AMPHITHEATER** 

100



## ADA TERRACE

HOGANSVILLE AMPHITHEATER

1 4



TSW | HOGANSVILLE AMPHITHEATER | CONCEPTUAL DESIGN REVIEW | DECEMBER 2021 | P.16

E an Il Ali

#### CENTRAL STEPS



### ADA PATH



#### WESTERN TERRACES



## WESTERN TERRACES



# EASTERN TERRACES

**HOGANSVILLE AMPHITHEATER** 

1 2 3



## MIDDLE TERRACES



### STACEELAYOUT

SUBJECT TO CHANGED BASED ON UPDATED STAGE SURVEY





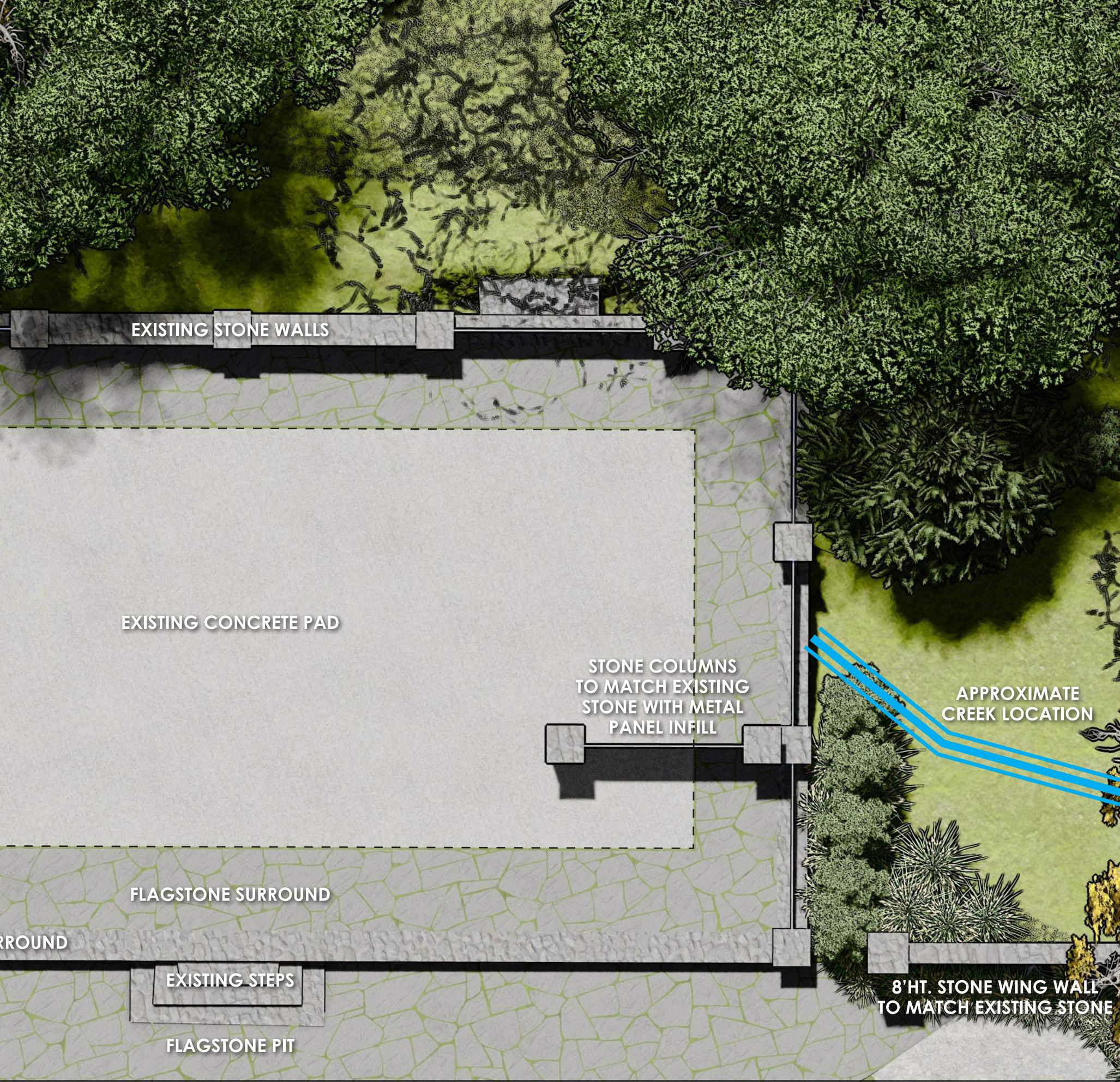
GUARDRAIL

STONE COLUMNS TO MATCH EXISTING STONE WITH METAL PANEL INFILL

CONCRETE RAMP OFFSET 2-3' FROM EXISTING WALL

8'HT. STONE WING WALL TO MATCH EXISTING STONE

EXISTING STONE WALL SURROUND

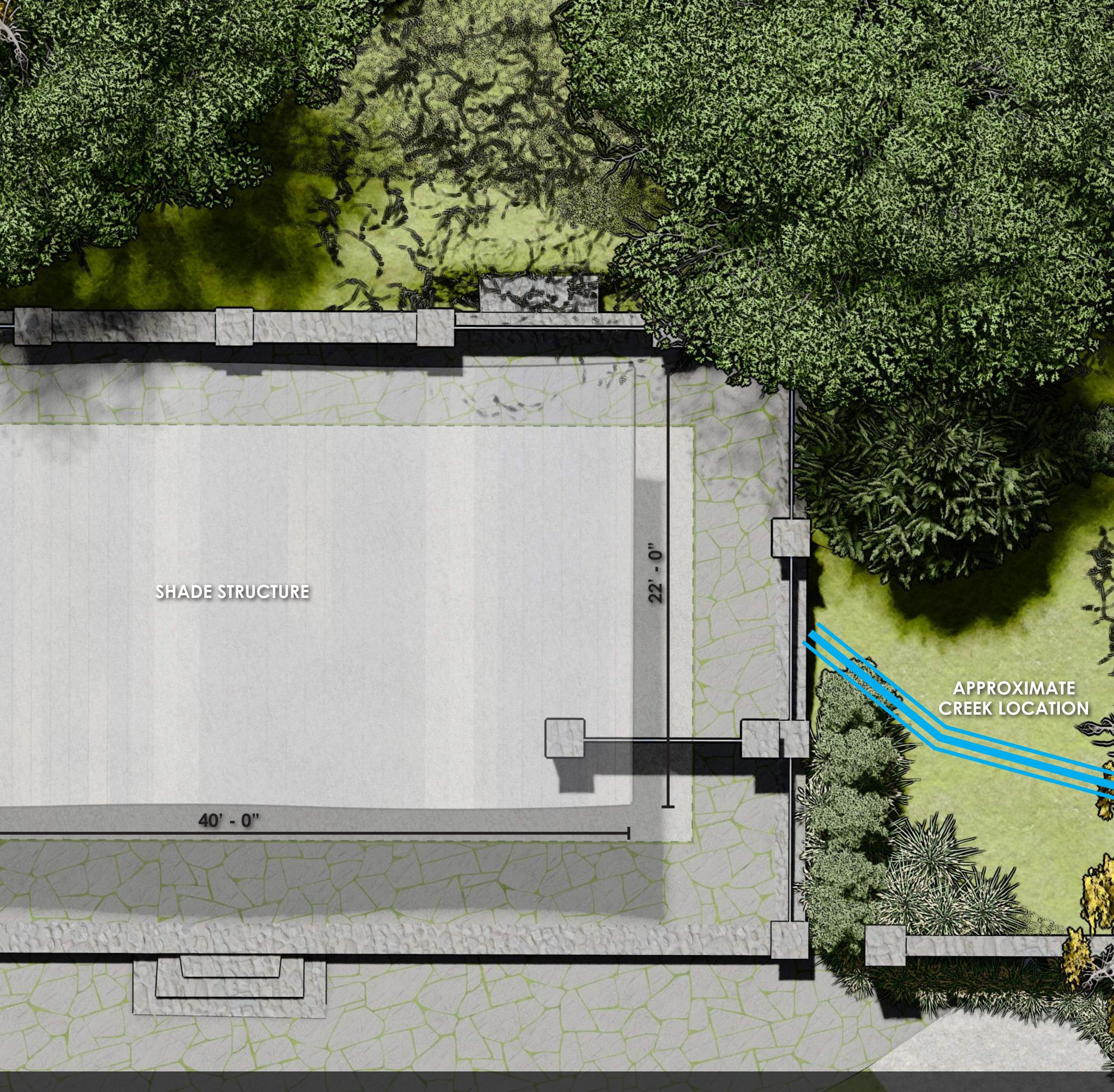


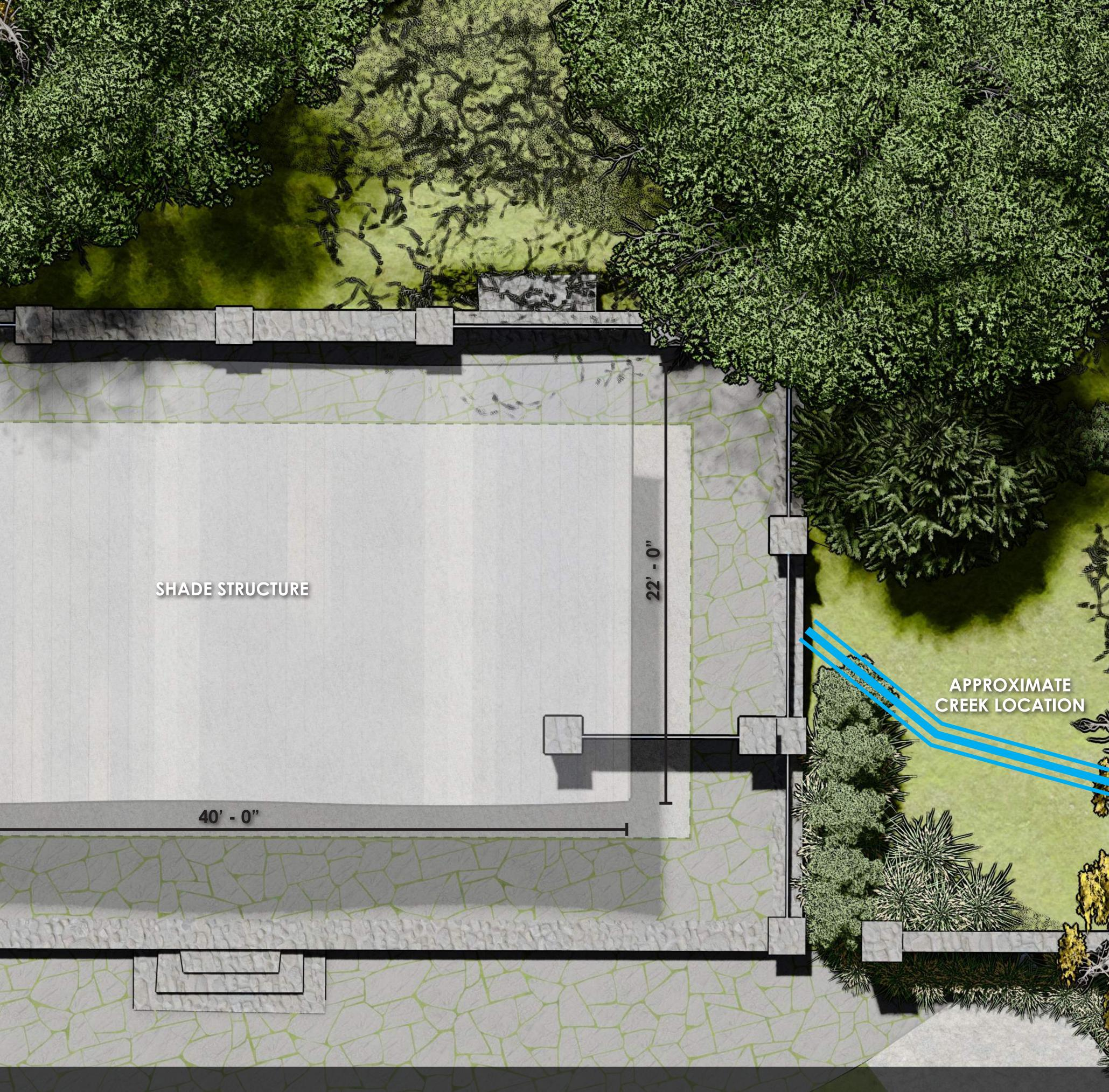


## STAGELAYOUT


SUBJECT TO CHANGED BASED ON UPDATED STAGE SURVEY

APPROXIMATE CREEK LOCATION









# THANK YOU.

TSW | HOGANSVILLE AMPHITHEATER | CONCEPTUAL DESIGN REVIEW | DECEMBER 2021 | P.26